

# **How-to – General Hero**

V0.1-Global Marketing Technology-AEM

**Component Name: General Hero** 

Author: Syed Faheem

Creation Date: May 15, 2020

Last Updated: May 15, 2020

Version: V0.1

## 1 Document History

The following important changes have been made to this document:

Date	Version #	Description of Changes Made	Author	Approved By
May 15, 2020	V0.1	Final	Syed Faheem	Leela Bandaru

## 2 Introduction

This document provides "How to Instructions" for the component General Hero.

#### 2.1 Short Description

This component is used to show the name of the page and a short description about the page.

#### **Feature Overview**

**Background** – Provides the author with the flexibility to include any one of the three background colors – Gray, Dark Gray, and, Gray with Gradient Bar.

**Title** – Provides option to include Title on the General Content Hero.

**Copy** - Provides option to include Copy on the General Content Hero.

Breadcrumbs - It is auto enabled.

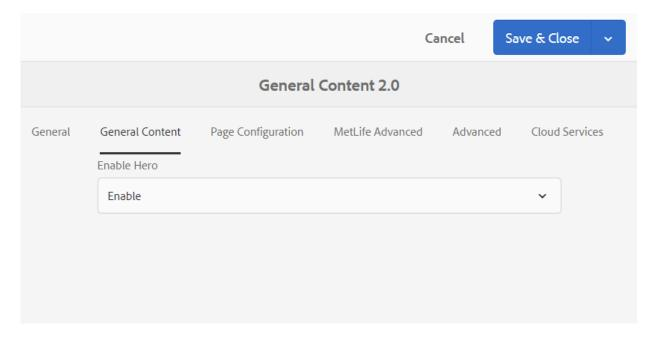
#### 2.2 Intended Audience

The primary audience of this design is:

- Content Authors
- Agencies
- Marketers

## 3 How to Enable/Turn-On the Component

This component is embedded in the General Content Page template and not available in the Sidekick. It is enabled by default, but can be disabled in the page properties.



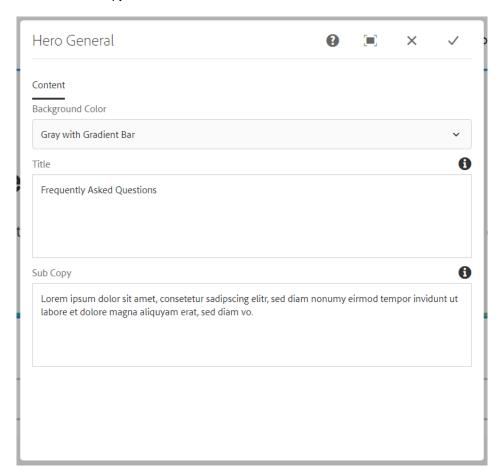
## 4 Component Dialog

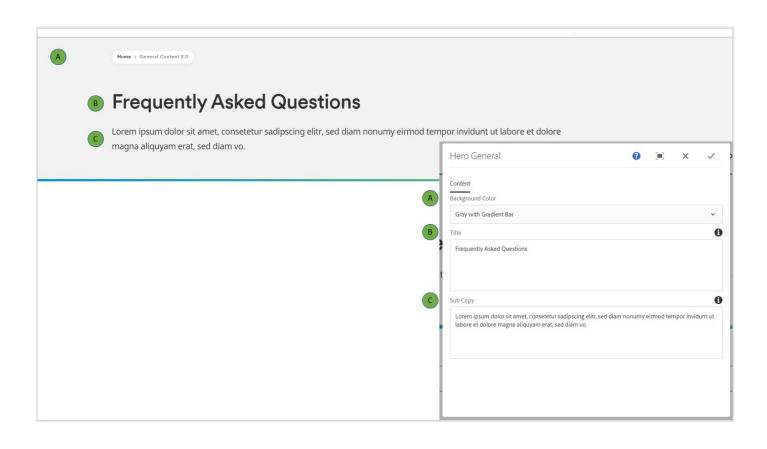
This dialog for the General Hero contains one tab, Content.

#### **Content Tab**

This tab will contain the main content configuration

- Background Color This is the background color of the hero.
- Title This is the hero title.
- Sub Copy This is the hero sub copy.





#### **AEM Component Data Model**

Tab	Field Name	Field Group	Field Type	Validation	Accepted values
Content	Background Color	-	Select	Mandatory	<ul><li>Dark Gray</li><li>Gray</li><li>Gray with Gradient Bar</li></ul>
	Title	-	Text Area	Optional, Max Length 35 Char	Text
	Sub Copy	-	Text Area	Optional, Max Length 150 Char	Text