

Listicle How-to Guide

Global Marketing Technology

AEM Component Name: Listicle

Creation Date: June 24, 2022 Last Updated: June 24, 2022

Version: [1.0]

1 Document History

The following important changes have been made to this document:

| Date Vers | sion # Description of | of Changes Made Author | Approved By |
|----------------|-----------------------|------------------------|-------------|
| 06/24/2022 1.0 | Initial | Lakshmi L | aavu |

Contents

| | DOCUMENT HISTORY | 2 |
|---|-------------------------------------|------------|
| | INTRODUCTION | |
| | 2.1 Short Description | |
| | 2.2 Intended Audience | |
| 3 | HOW TO ENABLE/TURN-ON THE COMPONENT | . <u>6</u> |
| 4 | COMPONENT DIALOG | . <u>7</u> |

2 Introduction

This document provides "How-to Instructions" for the component "Listicle". This is intended and available to be used in all Global Marketing template(s).

2.1 Short Description

This component should be available by default when any of the 'Global Marketing' template is selected.

For adding 'Listicle' component, click on "+" icon, search for "Listicle" and click to add the component. There is no limit for no. of Listicle items.

AEM Listicle variation Data Model

| Tab | Field Name | Field Group | Field Type | Validation | Accepted values | | |
|---------------|---|-------------|-------------|------------------------------|--|--|--|
| | Read More | None | Text Field | Optional | Alphanumeric (If author fill this field, only the first 5 Licticle items will be shown by default and the click to see more interaction will be enabled) | | |
| | Listicle: | | | | | | |
| | Number | None | Text Field | Mandatory (Max char: 2) | Numeric | | |
| | Title | None | Text Field | Mandatory (Max char: 60) | Alphanumeric | | |
| | Сору | None | Text Field | Mandatory | Alphanumeric | | |
| | Include Video or Image | None | Dropdown | Mandatory | No Video or Image Video Image | | |
| | Include Extra Component (If checked, allows adding a component to the particular Listicle item) | None | Checkbox | Mandatory | Check Un-Check | | |
| | CTA Text | None | Text Field | Optional | Alphanumeric | | |
| | CTA Aria Label | None | Text Field | Optional | Alphanumeric | | |
| | CTA URL | None | Text Field | Optional | Hyperlink Path | | |
| Configuration | CTA target | None | Dropdown | Mandatory | Same Page New Page | | |
| | If "Include Video or Image" is selected as "Video": | | | | | | |
| | Video Type | None | Dropdown | Mandatory | Brightcove Youtube Basic Video | | |
| | If "Include Video or Image" is selected as "Video" and "Video Type" as "Brightcove": | | | | | | |
| | Brightcove video Aria Label | None | Text Field | Mandatory | Alphanumeric | | |
| | Brightcove video ID | None | Text Field | Mandatory | Numeric | | |
| | Brightcove video account | None | Text Field | Mandatory | Numeric | | |
| | Video Button | None | Text Field | Mandatory | Alphanumeric | | |
| | If "Include Video or Image" is selected as "Video" and "Video Type" as "Youtube": | | | | | | |
| | Youtube video ID | None | Text Field | Mandatory | Video Path | | |
| | Video Source | None | | - | /pe" as "Basic Video": Video Path | | |
| | video Source | | Text Field | Mandatory is selected as "Im | | | |
| | Image | None | Text Field | Mandatory | Asset Path | | |
| | Image Image alt text | None | Text Field | Mandatory | Alphanumeric | | |
| | Image all text | None | Text Field | Mandatory | Alphanumeric | | |
| | Image link text | None | Text Field | Mandatory | Alphanumeric | | |
| | Image link text | None | Text Field | Mandatory | Hyperlink Path | | |
| | illage lilik UKL | INOTIC | IGAL I IGIU | ivialidatory | riypalilik i atti | | |

| Image link target | None | Dropdown | Mandatory | Same Page New Page |
|--------------------------|------|------------|-----------|-----------------------|
| Accessibility | | | | |
| Aria Label - Download | None | Text Field | Mandatory | Alphanumeric |
| Aria Label | None | Text Field | Mandatory | Alphanumeric |

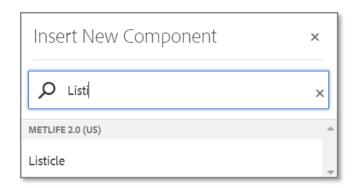
2.2 Intended Audience

The primary audience of this design is:

- · Content Authors
- Agencies
- · Marketers

3 How to Enable/Turn-On the Component

This component should be available by default when any of the 'Global Marketing' template is selected. Whenever we create a new page, select 'Global Marketing' template and then click on create to complete the creation.



4 Component Dialog

Select edit to open the dialog and begin editing the component fields.

Feature Overview

Configuration

- 1. Read More Provide meaningful text.
- 2. Number Must add a number for Listicle Item.
- 3. Title Must provide meaningful title.
- **4. Copy** Must provide meaningful information.
- 5. Include Video or Image Must select a value form the dropdown.
 - A. Include Video or Image type as 'Video':

Video Type – Must select a value from the dropdown.

Video Type as 'Brightcove Video':

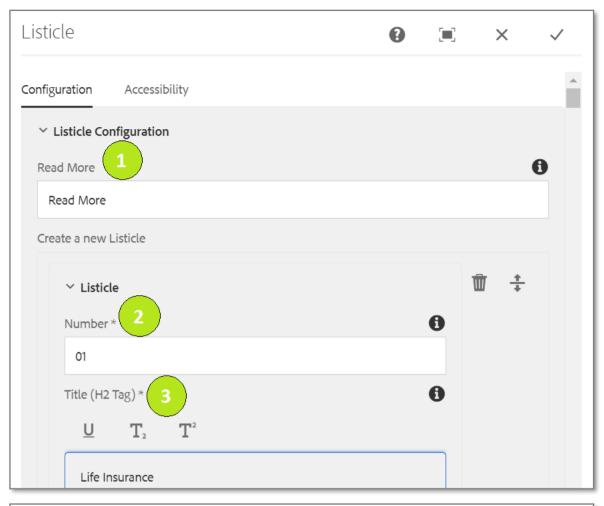
- 1. Brightcove video Aria Label Must provide meaningful text.
- 2. Brightcove video ID Must provide Video ID.
- 3. Brightcove video account Must provide meaningful text.
- **4. VideoButton** Must provide meaningful text for screen readers.

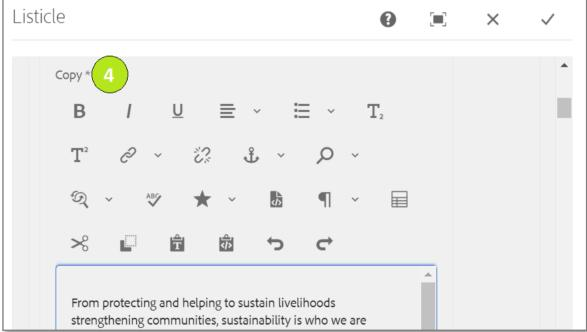
Video Type as 'Youtube':

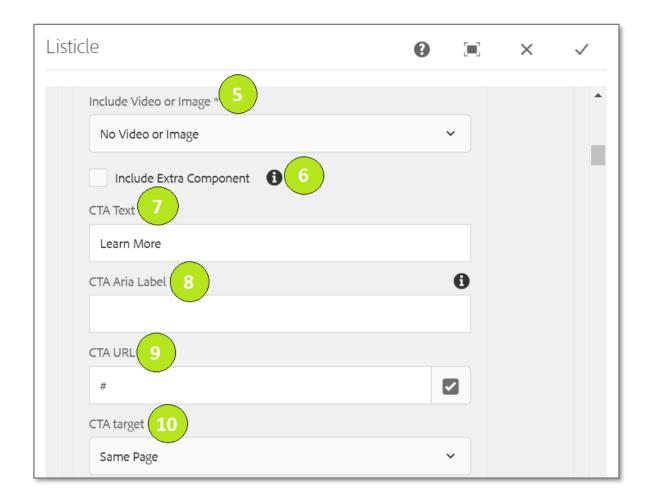
5. Youtube video ID – Must provide Youtube Video URL.

Video Type as 'Basic Video':

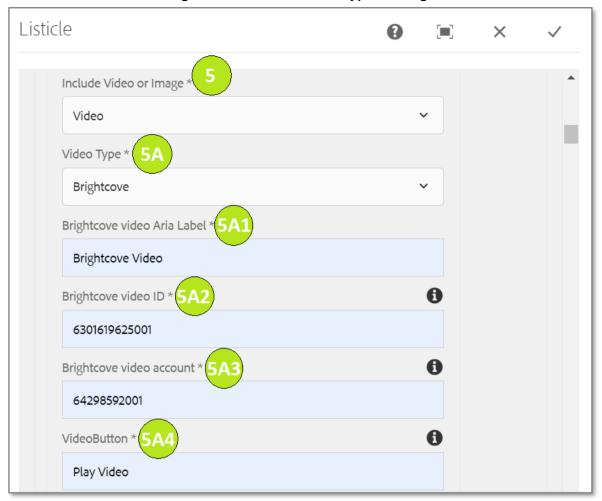
- 6. Video Source Must provide Video Source URL.
- B. Include Video or Image type as 'Image':
 - 1. Image Must provide Asset path.
 - 2. Image alt text Must provide meaningful text.
 - 3. Image left text Must provide meaningful text.
 - 4. Image link text Must provide meaningful text for hyperlinking.
 - 5. Image link URL Must provide hyperlink for Image link text.
 - **6. Image link target** Must select target to open the url.
- **6. Include Extra Component** Must Check/Un-Check the checkbox.
- 7. CTA Text Must provide meaningful text.
- **8. CTA Aria Label** Must provide meaningful text for screen readers.
- 9. CTA URL Must provide hyperlink for CTA Text.
- **10. CTA target** Must select target to open the url.
- 11. Accessibility:
 - 1. Aria Label Download Must provide meaningful text for screen readers.
 - 2. Aria Label Must provide meaningful text for screen readers.







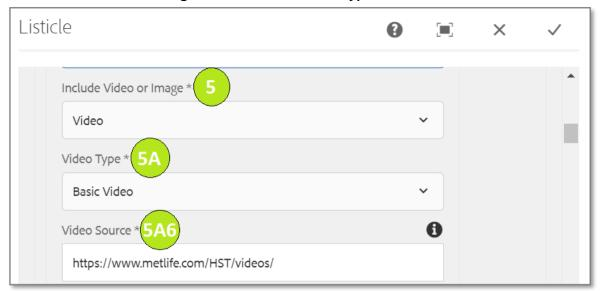
Variation 1: Include Video or Image is "Video" and Video Type is "Brightcove Video"



Variation 2: Include Video or Image is "Video" and Video Type is "Youtube"



Variation 3: Include Video or Image is "Video" and Video Type is "Basic Video"



Variation 4: Include Video or Image is "Image"

